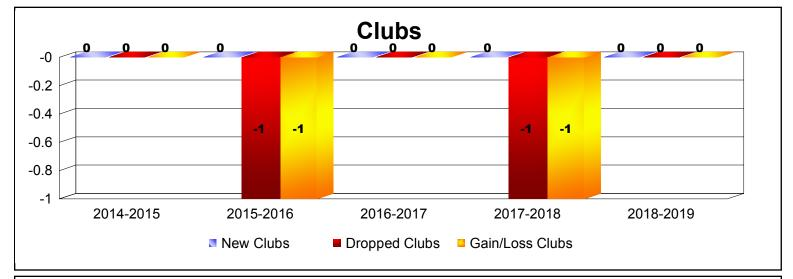
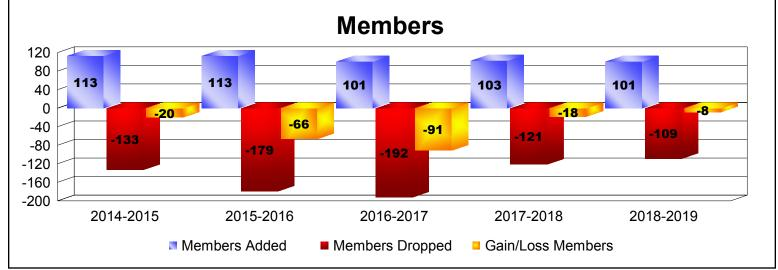
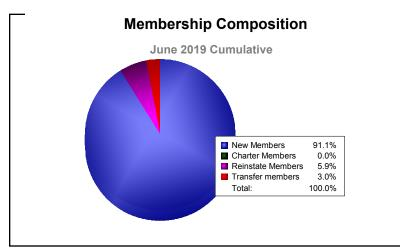
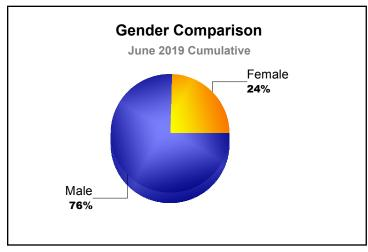
District 108TA2 As of June 2019 Cumulative

Year	New Clubs	Dropped Clubs	Gain/ Loss Clubs	New Members	Charter Members	Reinstate Members	Transfer Members	Total Member Added	Total Members Dropped	Gain/ Loss Members
2014-2015	0	0	0	98	0	7	8	113	-133	-20
2015-2016	0	-1	-1	70	0	4	39	113	-179	-66
2016-2017	0	0	0	86	0	6	9	101	-192	-91
2017-2018	0	-1	-1	99	0	2	2	103	-121	-18
2018-2019	0	0	0	92	0	6	3	101	-109	-8
Average	0	0	0	89	0	5	12	106	-147	-41









MBR0065 Page 1 of 1 10/3/2019 3:08:12PM